

Stanwood High School Report

April 19, 2022 Board Report Christine Del Pozo, Principal Stanwood High School

About Our School



88.0%

Students Regularly Attend 2020-21 School Year



\$14,510

Per-pupil Expenditure 2019-20 School Year



77

Number of Classroom Teachers 2020-21 School Year



16.7

Average Years of Teaching Experience 2019-20 School Year



1,289

Students Enrolled 2021-22 School Year

55.8%

31.3%

40.2%

Met ELA Standards Met Math Standards Met Science Standard

Fall 2021



93%

Graduated in 4 Years 2020-21 School Year



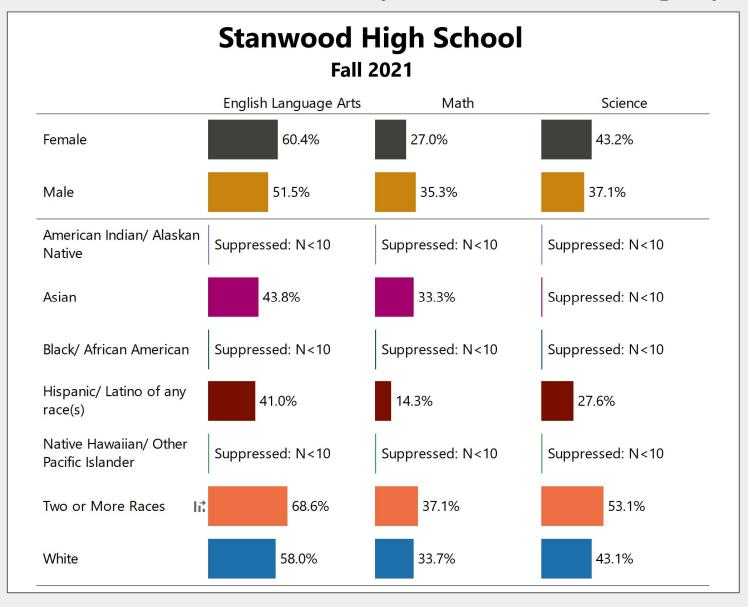
High Math Growth

High ELA Growth

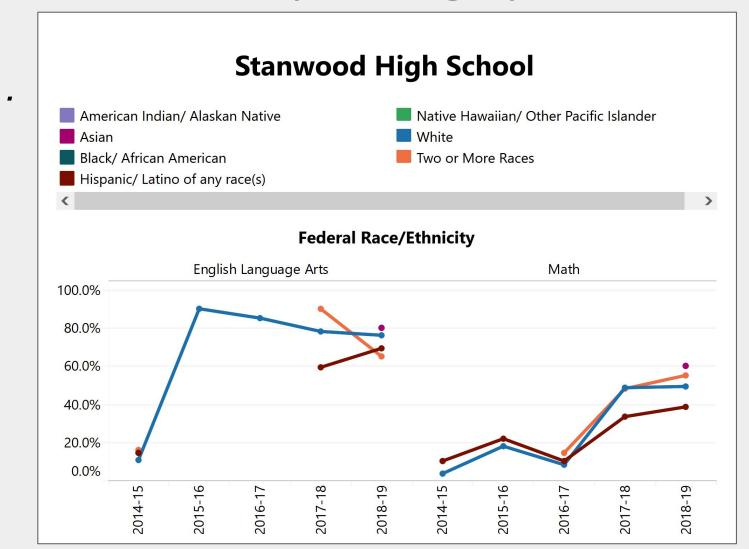
2018-19 School Year

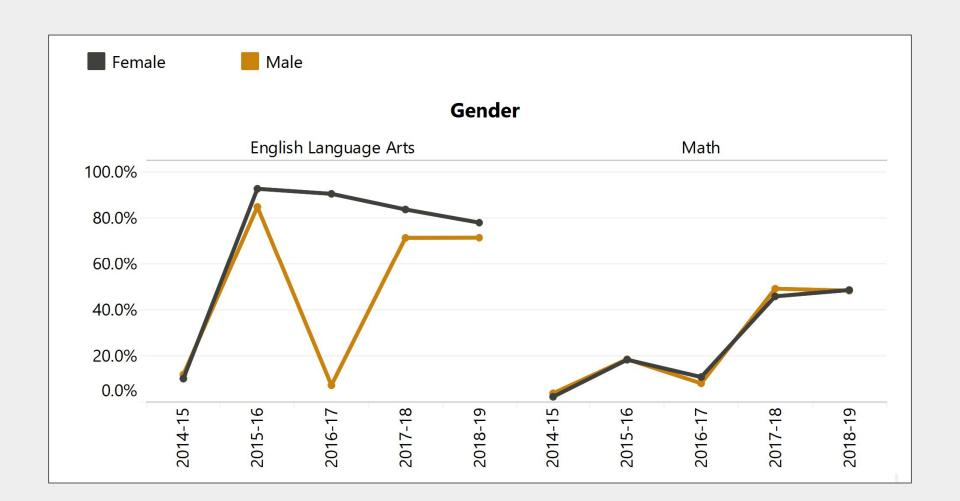


Academic Performance by Student Demographic



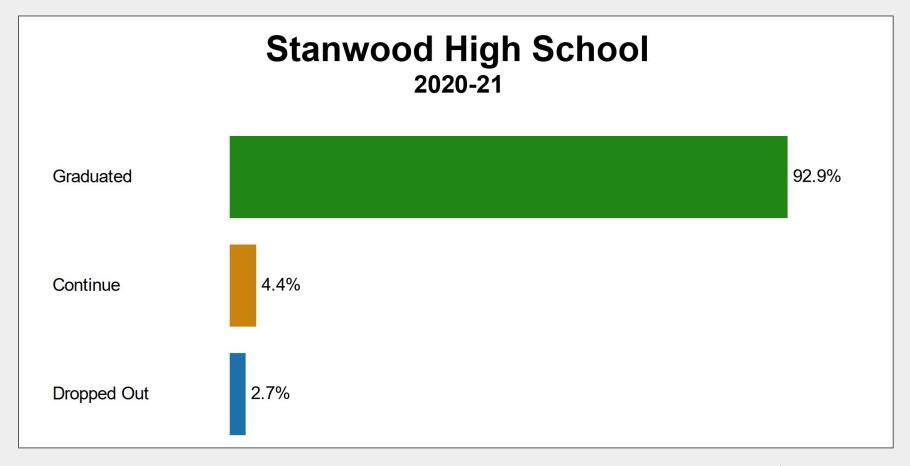
How has student learning grown over time, by demographic?







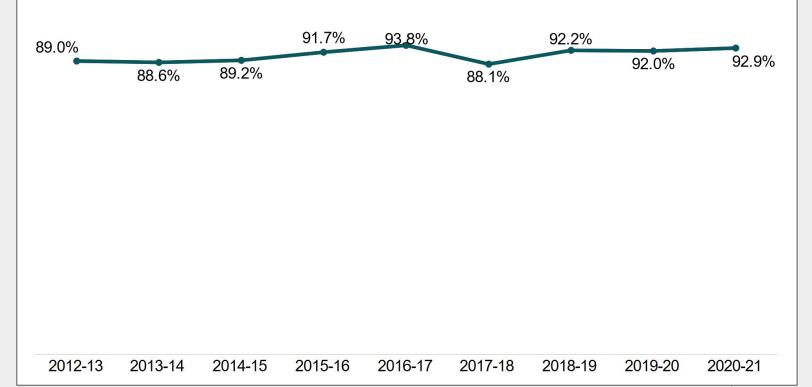
Percent of Students Graduating In 4 Years





What percent of students graduated in four years, over time?

Stanwood High School





School Highlights

- New building
- Athletics/Activities
- Building wide social emotional learning (SEL) work
- Equity focus
- Targeted professional development on instructional strategies



School Goal and Next Steps

Goal:

Increase the success of students with an individual educational plan (IEP) in general education classrooms.

Steps Taken:

Para Educator Training

3 periods of dedicated support for teachers

Inclusion committee

Staff training on accommodations and modifications

Staff surveys

Next Steps:

Certificated Staff Training
Outside supports related to inclusion
Survey students



School Goal and Next Steps

Goal:

Increase student success through evidence based instructional strategies

Steps Taken:

Priority standards

Alignment of assessments to priority standards

Introduced accelerated learning

Walk throughs focused on learning targets and success criteria

Next Steps:

Certificated Staff Training

Accelerated Learning

Learning targets aligned to standards

Assessments



Questions?

